## General Info

Experiment ID: ex100916\_2SpOT.2 Date of Culture: 04 Aug 2010

Type of Culture: 2 Spinal Organotypic


Date of Lesion: no lesion

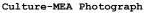
Treatment: none

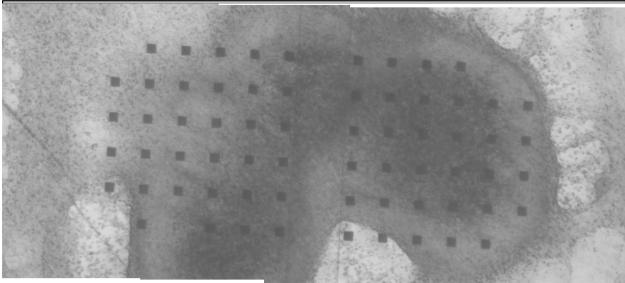
Date of Recording: 16 Sep 2010

## Recording Settings

Recording Channels:







## Details

Unless otherwise noted, all recordings were 10min long and saved in the directory D:/mingfaifong/experiments/ex100916\_2SpOT.2/

Real Time	Treatment	Filename	Notes
12:01-12:11	normal extracellular solution	DATA0.SCL	high degree of synchrony between two sides
12:12-12:22	normal extracellular solution	DATA01.SCL	several right side bursts that i don't see on the left
12:33-12:43	1uM strychnine, 10uM gabazine	DATA02.SCL	lost a channel since previous record
12:47-12:57	1uM strychnine, 10uM gabazine, 10uM CNQX, 50uM APV	DATA03.SCL	lost five channels since beginning; around 360sec, the voltage readings all went apeshit, but stabilized again